

www.fogegmbh.com

info@fogegmbh.com

FÖGE ELEKTRONIK GMBH Böhleswasenweg 11 72555 Metzingen

+49 7123 9570508



Instruction Manual

Product: VL-BLA Series Large

Area Backlight

P1 Ver. 20.3.001

1. Intended Use

VL-BLA Series Large Area Backlight is designed for use in industrial areas. Purpose of the product is inspection of parts, positioning for large parts. Part is positioned between light and camera.

The system must be operated within the limits specified in technical data and used according to technical specifications as well as installation instructions. The system must be used in such a way that no person are in danger or machines and other material goods are damaged in the event of malfunction or total failure of the system. Take additional precautions for safety and damage prevention in case of safety related applications.

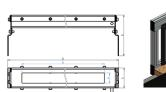
2. Technical Information

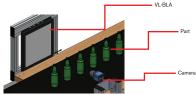
| Model | Colour | Wavelength/ Color Temperature | Power Suppy | Power Consumption | Connection | A(mm) | B(mm) | C(mm) | D(mm) | E(mm) |
|-----------------------------|--------|-------------------------------------|----------------|-------------------|------------------------|-------|-------|-------|-------|-------|
| VL-BLA-300-300-W-24-C30 | W | 6500K | 24VDC | 24W | M8 4 pin w 300mm cable | 300 | 300 | 352 | 385 | 26 |
| VL-BLA-400-400-W-24-C30 | W | 6500K | 24VDC | 34W | M8 4 pin w 300mm cable | 400 | 400 | 452 | 485 | 26 |
| VL-BLA-500-500-W-24-C30 | W | 6500K | 24VDC | 43W | M8 4 pin w 300mm cable | 500 | 500 | 552 | 585 | 26 |
| VL-BLA-600-600-W-24-C30 | W | 6500K | 24VDC | 50W | M8 4 pin w 300mm cable | 600 | 600 | 652 | 685 | 26 |
| VL-BLA-700-700-W-24-C30 | W | 6500K | 24VDC | 70W | M8 4 pin w 300mm cable | 700 | 700 | 752 | 785 | 26 |
| VL-BLA-800-800-W-24-C30 | W | 6500K | 24VDC | 80W | M8 4 pin w 300mm cable | 800 | 800 | 852 | 885 | 26 |
| VL-BLA-900-900-W-24-C30 | W | 6500K | 24VDC | 90W | M8 4 pin w 300mm cable | 900 | 900 | 952 | 985 | 26 |
| VI -91 A-1000-1000-W-24-C20 | w | 6500Y | 24VDC | 100W | M8.4 nin w 300mm cable | 1000 | 1000 | 1052 | 1095 | 26 |

P2 Ver. 20.3.001

3. Dimensions / Installation

System operation assumes knowledge of the assembly instructions. The symbols used for safety is shown in section 8(Safety) of manual.





Sample Applications







Web inspection, part inspection, part direction, contamination check on web



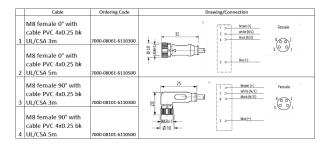
Wide area part inspection pharmaceuticals, food.



Web density check, contamination inspection

P3 Ver. 20.3.001

4. Electrical Connection



5. Display/Controls

Product does not have this specification.

6. Faults

In any case do not open the product.



If the leds not on check the connection and power supply.

If still leds are not on contact FÖGF or distributor

7. Warnings

- · Connect the power supply and the display/output device according to the safety regulations for electrical equipment.
- · The supply voltage must not exceed the specified limits.
- · Avoid shocks and impacts to the sensor.
- · Protect the cable against damage.

Possible Results of Avoidance Risk of injury by electric shock Damage to or destruction of the sensor 🔨 🛕



8. Safety

System operation assumes knowledge of the assembly instructions. The following symbols are used in these assembly instructions:



Indicates a hazardous situation which, if not avoided, may result in minor or moderate injury.



Indicates a situation that may result in property damage if not avoided.



Indicates an electrical shock if not avoided or properly follow comments.

9.Liability for Material Defects

All components of the device have been checked and tested for functionality at the production facility. However, if defects occur despite our careful quality control, FÖGE or your dealer must be notified immediately.

The liability for material defects is 12 months from delivery.

Within this period, defective parts, except for wearing parts, will be repaired or replaced free of charge, if the device is returned to FÖGE with shipping costs prepaid. Any damage that is caused by improper handling, the use of force or by repairs or modifications by third parties is not covered by the liability for material defects. Repairs are carried out exclusively by FÖGE.

Further claims can not be made. Claims arising from the purchase contract remain unaffected. In particular, FÖGE shall not be liable for any consequential, special, indirect or incidental damage. In the interest of further development, FÖGE reserves the right to make design changes without notification.

10. Decommissioning, Disposal

Remove the power supply and output cable on the sensor.

Incorrect disposal may cause harm to the environment.

Dispose of the device, its components and accessories, as well as the packaging materials in compliance with the applicable country-specific waste treatment and disposal regulations of the region of use.